STRENGTH IN MOTION

A N N U A L
R E S U L T S
2 0 2 3



Kerry Logistics Network Limited 嘉里物流腦網有限公司

DISCLAIMER

This presentation was prepared by Kerry Logistics Network Limited (the "Company") for reference and general information purposes only. This presentation is not intended to and does not constitute investment advice, recommendation, invitation or offer to enter into, any agreement to purchase, acquire, dispose of, subscribe for or underwrite any securities, shares, debentures or structured products.

The information contained in this presentation comprises extracts of operational data and financial information of the Company. The information is included solely for this presentation and certain information has not been independently verified. No representation or warranty, expressed or implied, is made with respect to, and no reliance should be placed on, any discussion, materials and information provided in and during the presentation (collectively, the "Information") as to their accuracy, completeness, validity, timeliness, correctness, or fairness. It is not the intention to provide, and you may not rely on the Information as providing, a complete or comprehensive analysis of the Company's financial or trading position or prospects. Potential investors and shareholders of the Company are particularly reminded that any reference to past performance should not be taken as an indication of future performance. The Information (including without limitation all estimates, forecasts, projections, expectations, outlooks and opinions contained in this presentation) is subject to change without notice. This presentation may not contain all material information concerning the Company and is not intended to provide the sole basis of any evaluation of the Company and its subsidiaries or the securities discussed herein.

This presentation may contain forward-looking statements, forecasts and/or projections. Statements that are not historical facts, including statements about the Company's belief and expectations are forward-looking statements. Any forward-looking statements, forecasts and projections contained in this presentation are based on certain assumptions and expectations of future events (which may or may not be included in this presentation) regarding the Company's present and future business strategies and the environment in which the Company will operate, and must be read together with those assumptions. The Company does not guarantee that these assumptions and expectations are accurate or will be realized. Actual future performance, outcomes and results may differ materially from those expressed in such forward-looking statements, forecasts and projections as a result of a number of risks, uncertainties and assumptions. Although the Company believes that such forward-looking statements, forecasts and projections are based on reasonable assumptions, it can give no assurance that such expectations will be met. None of the Company, nor any of its holding companies, subsidiaries, associated undertakings, joint ventures, controlling persons or affiliates, or any of their respective directors, officers, partners, employees, agents, advisors or representatives (collectively, the "Affiliates and Representatives") assumes any responsibility to update any forward-looking statements, forecasts and projections or to adapt them to future events or developments.

In no event shall the Company, or any of the Affiliates and Representatives have any liability or responsibility whatsoever (whether directly or indirectly, expressly or by implication, in contract, tort, by statute or otherwise) for any decisions taken based upon this presentation or for any loss howsoever arising from any use of or reliance upon the whole or any part of this presentation or the Information or otherwise arising in connection with this presentation or the Information.





FINANCIAL HIGHLIGHTS (in HK\$'M)

REVENUE **47,408** -42%*

2,207
-61%*

1,214 -69%*

SEGMENT PROFIT

1,295 -7%* 1,394 -70%*

PROFIT ATTRIBUTABLE TO THE SHAREHOLDERS

791

-78%

13 59.4

DIVIDEND

FINAL SPECIAL#

GEARING

49.1% 11.1%

NET

GROSS

* For continuing operations only

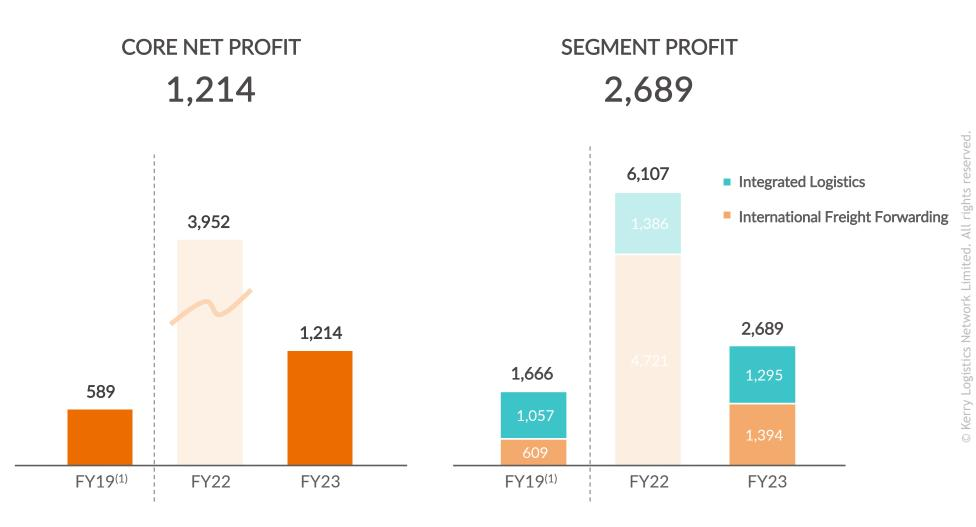
[#] Each share of KLN is eligible to receive 0.5019 shares of KEX stock as a special interim dividend. Based on the offer price THB5.5/share from SF Holding of conditional special interim dividend by way of a distribution in species of all its shares held in Kerry Express (Thailand) declared on 29 December 2023. On 5 February 2024, the condition has become unconditional. Equivalent dividend value in HKD with reference exchange rate 0.215 (THB to HKD)







(in HK\$'M)



For continuing operations only
(1) For indication purpose

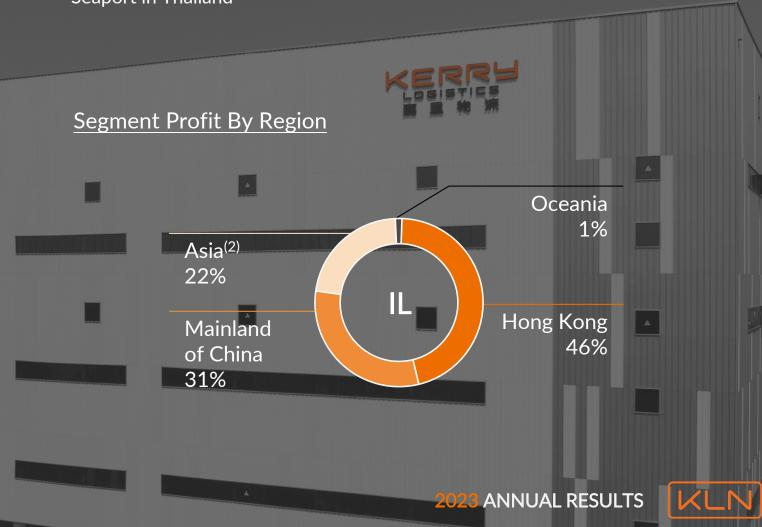


SEGMENT PROFIT INTEGRATED LOGISTICS

(in HK\$'M)	Yo	oY Comparis	Compare to Pre-COVID Period		
(1111111)	FY22	FY23	YoY	FY19 ⁽¹⁾	CAGR
Hong Kong	776	591	-24%	395	+11%
Mainland of China	342	402	+17%	265	+11%
Asia ⁽²⁾	259	286	+11%	351	-5%
Oceania	9	16	+77%	46	-23%
Sub-total	1,386	1,295	-7%	1,057	+5%
Less: Gain on disposals [#]	-	-	-	130	-
Total	1,386	1,295	-7%	927	+9%

For continuing operations only

- Shrunken demand for pandemic-related services and slow recovery of the retail market in Hong Kong
- Successful series of cost management measures in China
 - Growth in Asia mainly supported by the stable performance of Kerry Siam Seaport in Thailand



⁽¹⁾ For indication purpose

⁽²⁾ Asia ex-Greater China

^{*} Included HK\$90m gain on disposal of logistics facilities, HK\$40m gain on disposal of financial assets at fair value through profit or loss.


© Kerry Logistics Network Limited. All rights reserved.

SEGMENT PROFIT INT'L FREIGHT FORWARDING

(in HK\$'M)	Yo	Y Compari	Compare to Pre-COVID Period		
(11111111111111111111111111111111111111	FY22	FY23	YoY	FY19 ⁽¹⁾	CAGR
Hong Kong	127	51	-60%	54	-2%
Mainland of China	1,197	494	-59%	210	+24%
Asia ⁽²⁾	880	222	-75%	134	+14%
Americas	1,978	387	-80%	191	+19%
EMEA	417	177	-58%	(2)	+222%
Oceania	122	63	-49%	22	+30%
Total	4,721	1,394	-70%	609	+23%

For continuing operations only

- Excess inventories, subdued purchasing power & stagnant export growth
- Contracted profit margin due to the drop of air & ocean freight rates
- New opportunities
 - Collaborations with S.F. Holding, including a joint venture for Ezhou Airport
 - Strengthen position through acquisition of BBA, a French based air freight specialist



⁽¹⁾ For indication purpose

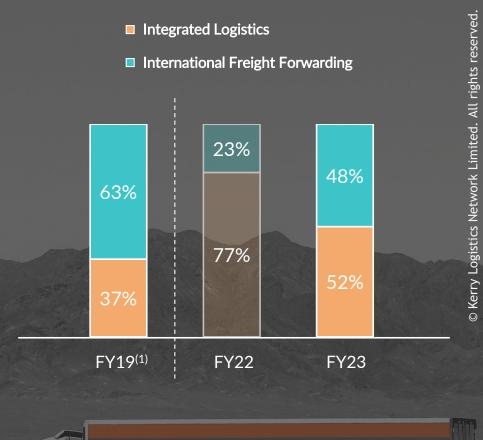
⁽²⁾ Asia ex-Greater China

SEGMENT PROFIT

/* 111/d18.4\					ırr		6	1° .1 . 4 .	J	Compa Pre-COVIE	
(in HK\$'M)	FY22	IL FY23	YoY	FY22	IFF FY23	YoY	FY22	nsolidate FY23	YoY	FY19 ⁽¹⁾	CAGR
Hong Kong	776	591	-24%	127	51	-60%	903	642	-29%	449	+9%
Mainland of China	342	402	+17%	1,197	494	-59%	1,539	896	-42%	475	+17%
Asia ⁽²⁾	259	286	+11%	880	222	-75%	1,139	508	-55%	485	+1%
Americas	-	-	-	1,978	387	-80%	1,978	387	-80%	191	+19%
EMEA	-	-	-	417	177	-58%	417	177	-59%	(2)	+222%
Oceania	9	16	+77%	122	63	-49%	131	79	-40%	68	+4%
Total	1,386	1,295	-7%	4,721	1,394	-70%	6,107	2,689	-56%	1,666	+13%

For continuing operations only (1) For indication purpose

 Solid growth compared to Pre-COVID • Achieving a well-balanced segment mix

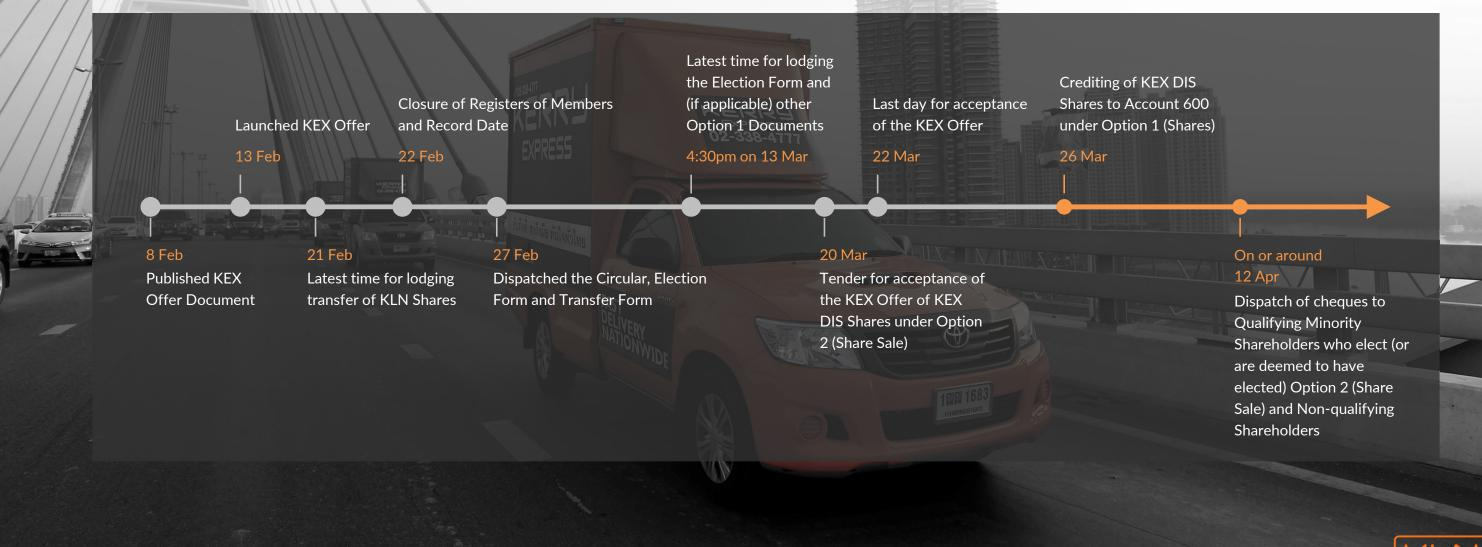


2023 ANNUAL RESULTS

⁽²⁾ Asia ex-Greater China

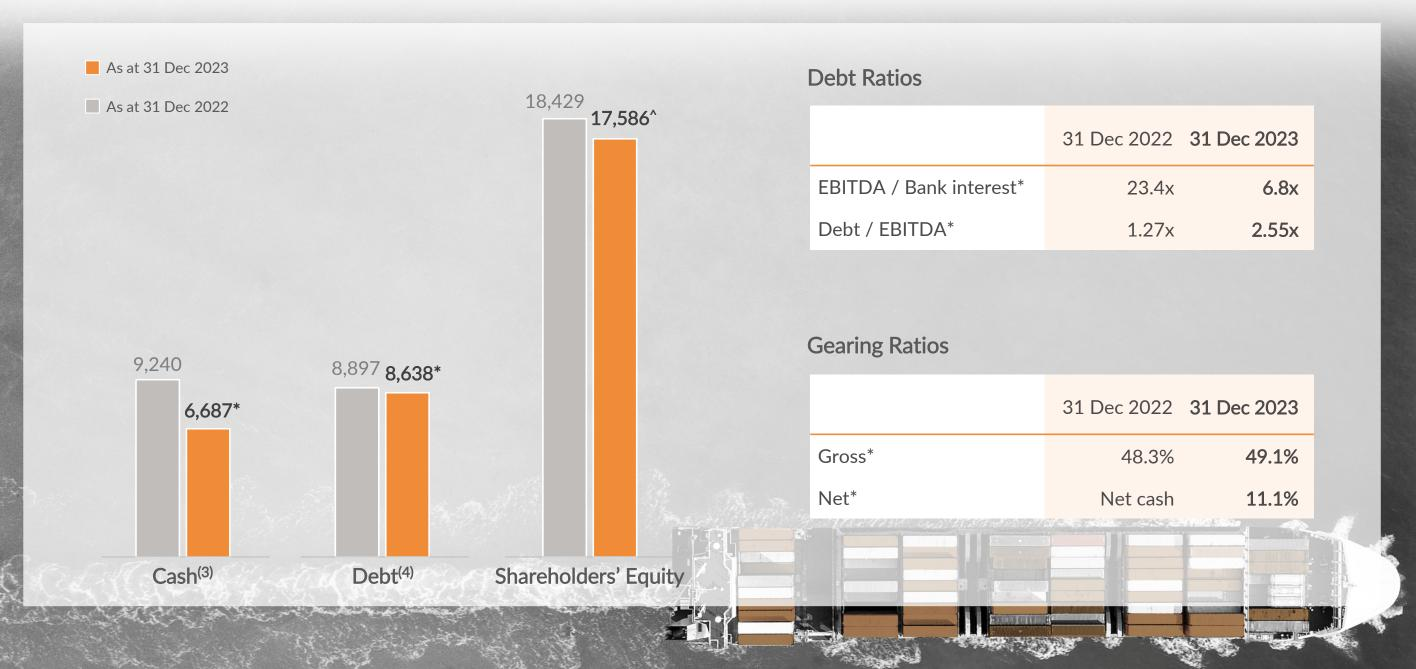
SPECIAL DIVIDEND DISTRIBUTION IN SPECIE

- Shareholders of KLN shall receive cash or shares of Kerry Express Thailand in accordance with the timeline below
- KLN will deconsolidate Kerry Express Thailand upon the completion of the distribution

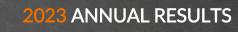




CASH, DEBT & EQUITY (in HK\$'M)



⁽³⁾ Cash and bank balances

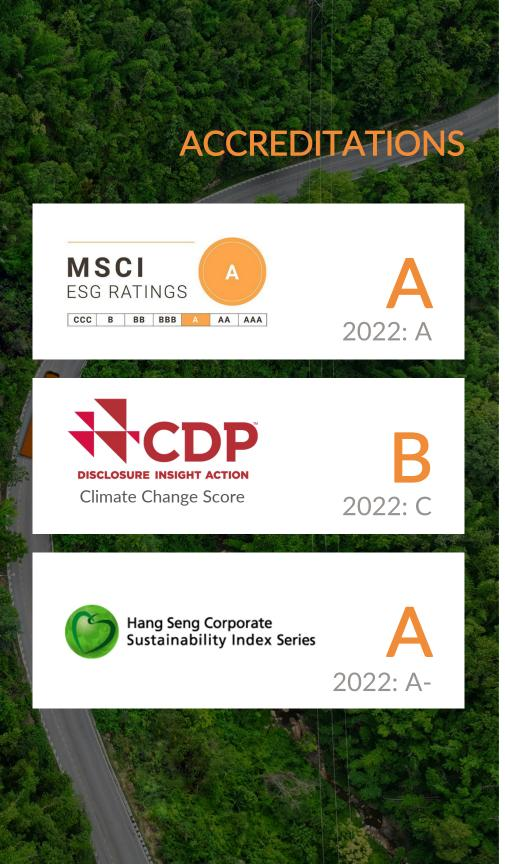




⁽⁴⁾ Total bank loans and overdrafts

^{*} Including EBITDA, interest, cash and bank loans associated with assets classified as held for distribution

[^] Including equity attributable to perpetual convertible securities



ESG HIGHLIGHTS

AMBITIOUS TO ACHIEVE NET ZERO EMISSIONS GLOBALLY BY 2050

- Installed >2,400 solar panels on the Singapore warehouse's rooftop that supply 58% of the warehouse's annual total electricity consumption
- Adopted the autonomous robots to boost operational efficiency
- Updated Global Anti-Bribery Policy, highlighting the relevant declarations and approvals requirements
- Reached 100% of key suppliers to promote our business code of conduct



OUTLOOK



THE GLOBAL ECONOMIC RECOVERY HAS NOT YET FULLY TAKEN PLACE

- Global growth is likely to remain weak in 2024
- Yet interest rates are forecast to moderate starting from Q2, which create more favorable conditions to consumer spending and revive demand in consumer goods

OPTIMISTIC IN IL DEVELOPMENT IN ASIA

• Asia is likely to benefit from the shifts in the supply chain in the mid-term

SYNERGIES WITH S.F. HOLDING

 Actively identify new opportunities to grow business sustainably and deliver greater value through extensive collaborations





COMMITTED TO ACHIEVE NET ZERO CARBON EMISSION BY 2050

Committed to adhere to the principles of the United Nations Global Compact and to report our progress through the UNGC platform.

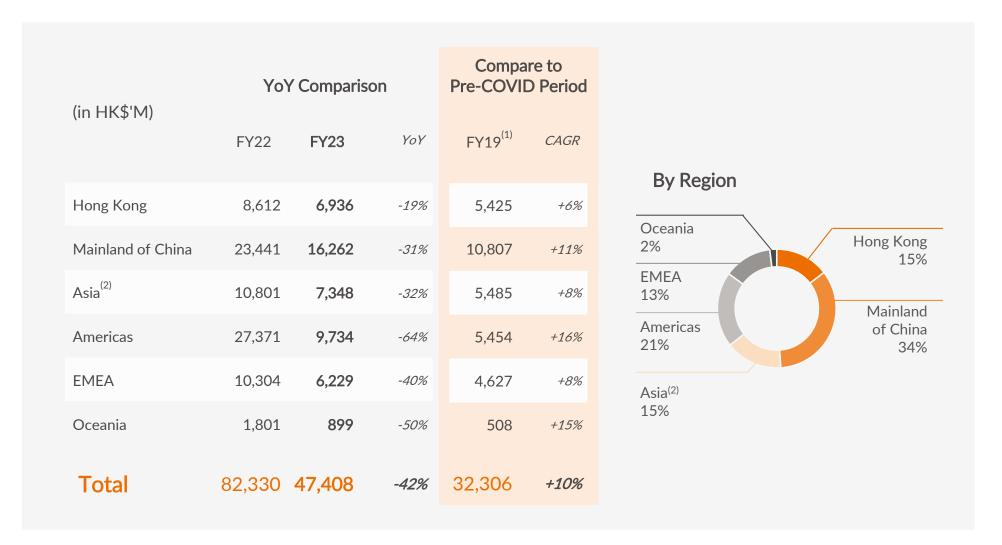
Committed to disclose operational risks and opportunities in accordance with TCFD recommendations from 2022.

In preparation for meeting for disclosure requirements of the ISSB, KLN is analysing the financial impact of climate change and exploring the adoption of SBTi.

THANK YOU



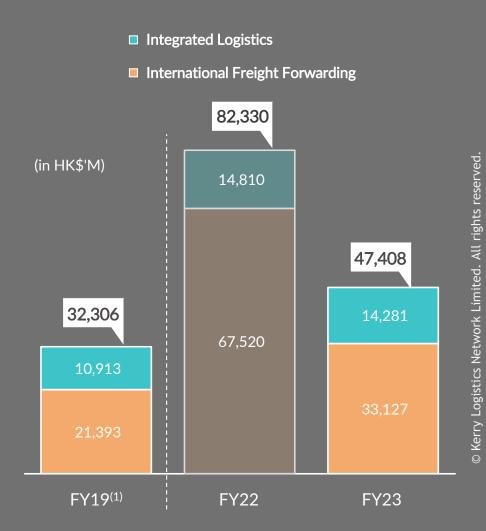
Appendix I : Revenue Analysis



For continuing operations only

⁽¹⁾ For indication purpose





For continuing operations only



Appendix II: Consolidated Income Statement

	For the year e	nded 31 Dec
	2022	2023
	HK\$'000	HK\$'000
Continuing operations	(restated)	
Revenue	82,329,565	47,407,559
Direct operating expenses	(73,555,194)	(42,506,403)
Gross profit	8,774,371	4,901,156
Other income and net gains	561,893	86,060
Administration expenses	(3,199,585)	(2,709,690)
Operating profit before fair value change of investment properties	6,136,679	2,277,526
Change in fair value of investment properties	9,315	10,499
Operating profit	6,145,994	2,288,025
Finance expenses	(370,566)	(576,720)
Share of results of associates and a joint venture	166,894	195,371
Profit before taxation	5,942,322	1,906,676
Taxation	(1,424,766)	(464,119)
Profit for the year from continuing operations	4,517,556	1,442,557
Discontinued operations:		
Loss for the year from discontinued operations	(697,538)	(836,672)
Profit for the year	3,820,018	605,885
Profit attributable to:		
Company's shareholders	3,579,191	791,165
From continuing operations	3,959,459	1,209,818
From discontinued operations	(380,268)	(418,653)
Non-controlling interests	240,827	(198,150)
From continuing operations	558,097	219,869
From discontinued operations	(317,270)	(418,019)
Holders of perpetual convertible securities	-	12,870
From continuing operations	-	12,870
From discontinued operations	-	-
	3,820,018	605,885
Earnings per share from continuing operations		
- Basic	HK\$2.19	HK\$0.67
- Diluted	HK\$2.19	HK\$0.67
Earnings per share from discontinued operations		
- Basic	HK\$(0.21)	HK\$(0.23)
- Diluted	HK\$(0.21)	HK\$(0.23)



Appendix III: Consolidated Statement of Financial Position	As at 31 Dec 2022	As at 31 Dec 2023
ASSETS AND LIABILITIES Non-current assets	HK\$'000	HK\$'000
Intangible assets	5,855,895	5,785,503
Investment properties	1,819,589	2,538,606
Property, plant and equipment	7,869,412	6,986,802
Right-of-use assets	3,221,273	2,543,977
Associates and a joint venture	1,642,761	1,681,808
Financial assets at fair value through other comprehensive income	554,962	461,270
Investment in convertible bonds	5,538	5,831
Other non-current assets		314,556
Deferred taxation	463,169	381,120
Deferred taxation	21,432,599	20,699,473
Current assets	21,402,377	20,077,470
Financial assets at fair value through profit or loss	38,137	389
Inventories	482,035	410,790
Accounts receivable, prepayments and deposits	13,406,909	11,920,703
Tax recoverable	721,645	429,375
Amounts due from fellow subsidiaries	721,043	45,682
Amounts due from related companies	_	106
Amounts due from associates	_	9,431
Restricted and pledged bank deposits	12,383	12,843
Cash at bank and in hand	9,240,365	6,521,438
Casti at patik aliu ili fialiu		
Assets classified as held for distribution	23,901,474	19,350,757 2,070,685
Assets classified as field for distribution	22 001 474	· ·
Current liabilities	23,901,474	21,421,442
Lease liabilities	1,196,141	927,103
Accounts payable, deposits received and accrued charges	10,695,071	8,409,541
Accounts payable, deposits received and accided charges Amounts due to fellow subsidiaries	278,252	160
Amounts due to related companies	166,063	157,537
Taxation	492,536	363,631
Short-term bank loans and current portion of long-term bank loans	1	The state of the s
·	2,226,402	3,262,675
Loans from non-controlling interests Bank overdrafts	6,862	40.505
Datik Overurans	83,801	62,535
Liabilities associated with assets classified as held for distribution	15,145,128	13,183,182
Liadilities associated with assets classified as neig for distribution	45445400	1,471,618
	15,145,128	14,654,800
		2023 ANNUAL RE



Kerry Logistics Network Limited. All rights reserved

Appendix III: Consolidated Statement of Financial Position (Cont'd)

	As at 31 Dec 2022	As at 31 Dec 2023
	HK\$'000	HK\$'000
Non-current liabilities		
Loans from non-controlling interests	209,144	270,841
Long-term bank loans	6,586,447	5,235,456
Lease liabilities	1,453,234	1,100,566
Deferred taxation	614,209	731,734
Retirement benefit obligations	52,110	20,259
Other non-current liabilities	24,096	_
	8,939,240	7,358,856
ASSETS LESS LIABILITIES	21,249,705	20,107,259
EQUITY		
Capital and reserves attributable to the Company's shareholders		
	000.740	
Share capital	903,712	903,715
Share premium	4,074,169	4,074,218
Shares held for share award scheme	-	(27,639)
Retained profits and other reserves	13,451,213	11,861,985
	18,429,094	16,812,279
Perpetual convertible securities	-	774,101
Non-controlling interests	2,820,611	2,520,879
TOTAL EQUITY	21,249,705	20,107,259

